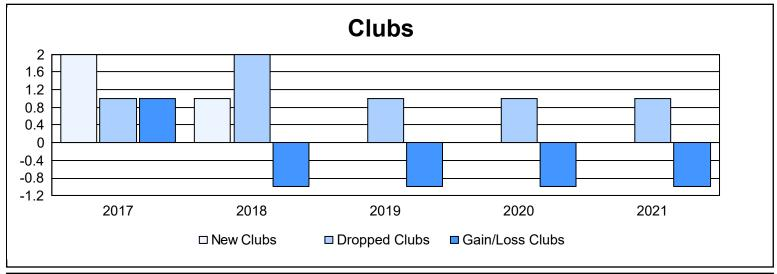
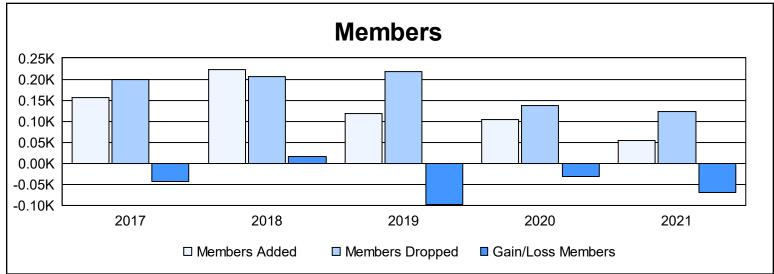
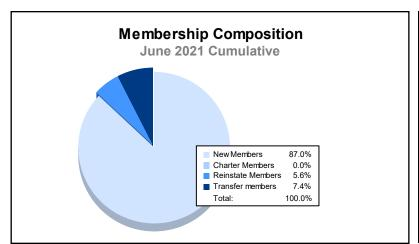
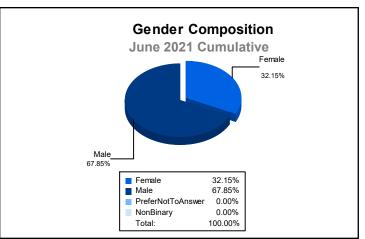
District 4 A3 As of June 2021 Cumulative

Year	New Clubs	Dropped Clubs	Gain/ Loss Clubs	New Members	Charter Members	Reinstate Members	Transfer Members	Total Member Added	Total Members Dropped	Gain/ Loss Members
2016-2017	2	1	1	96	43	7	9	155	198	-43
2017-2018	1	2	-1	171	25	14	13	223	206	17
2018-2019	0	1	-1	101	1	6	10	118	217	-99
2019-2020	0	1	-1	99	0	3	2	104	136	-32
2020-2021	0	1	-1	47	0	3	4	54	123	-69
Average	1	1	-1	103	14	7	8	131	176	-45









MBR0065 Page 2 of 2 5/10/2022 2:53:33AM